/OO SKYDECK



The new 700 SKYDECK comes as a successor to the Galeon yacht with the same name, acclaimed for its design and innovation, yet they share little in common. The upcoming model brings a completely new approach to space distribution, several technological advances and even more luxury features on board.

The striking exterior presence and its dynamic profile are staples of the SKYDECK design philosophy which allows for integrating the top deck without compromising the sporty design of the model. Make it even more function-


The SKYDECK feature is a staple of the Galeon yachts lineup, adding functionality without compromising the elegant design and sporty disposition of the models. The 700 also comes with a carbon bimini top option for even more customization.

al with a lightweight carbon bimini top option for even better protection from the elements. Passengers will surely enjoy the wide side decks that allow safe access to the bow leisure area which will slide open with a touch of a button. Notice the glass sunroof above the helm station and large glass panels both port and starboard side that will quickly retract, opening up the whole saloon. The top deck is fitted with twin sport seats, wet bar and a generous seating area.

Come on board the 700 to experience the finest selection of materials and bespoke interior design options, meticulously finished by the best and most experienced Galeon craftsman. The layout of the main deck allows for two separate zones, with leisure and dining areas moved forward. Guests will appreciate the privacy of the dual staircases that give access to two separate sleeping areas down below. Four cabins and three bathrooms await, all with ample headroom and plenty of storage space.

A choice selection of powerful engines and top of the line navigational equipment along with a comprehensive list of additional options will allow you to fully realize the yacht's potential. Come on board of the new 700 SKYDECK and experience the future first hand!









A beautiful view from the helmsman's upper station



A vast expanse of flybridge






Interiors designed to relax



The elegant lounge is perfect for receiving guests



The upper glazing beautifully illuminates the guest cabin during the day —



Owner's cabin with private access to the bathroom





One of the two cabins with two beds for guests



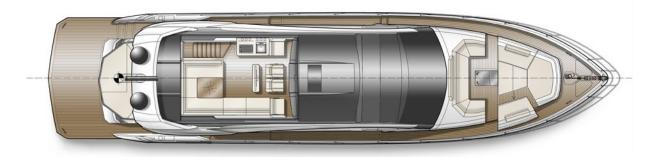
In each bathroom you can stand freely and each has a separate dry area

Unique bathroom finish with modern elements

700 **SKY**

CARBON REVOLUTION

LAYOUTS







TECHNICAL SPECIFICATION

Length of the hull	[m]	20,18
Length overall	[m]	22,20
Beam of the hull	[m]	5,22
Beam overall	[m]	5,25
Draft max 1	[m]	1,48
Bridge clearance 2	[m]	7,83
Height to transport	[m]	9,11
Fuel tank capacity	[dm3]	1600 + 1750
Water tank capacity	[dm3]	800
Grey water tank	[dm3]	330
Black water tank	[dm3]	300
Mass of Light Craft Condition ₃	[kg]	37100
Maximum Load	[kg]	7010
Min. engine (-s) power	[kW/hp]	2 x 735 / 1000
Max. engine (-s) power	[kW/hp]	2 x 956 / 1300
Crew limit		16
Category		В

 $_{_1}$ - without propellers $_{_2}$ - Max. height from water line at draft min. $_{_3}$ - minimum mass with base engines

^{* -} with extended stern platform ** - with extended tank









